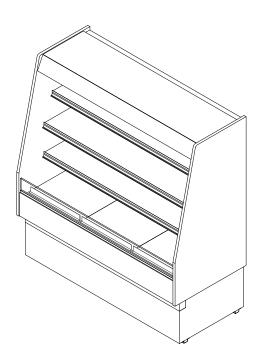
GENERAL NOTES:

• "---" Indicates that the feature is not an option on this case model and/or the data is not yet available at this time.



SHIPPING WEIGHT			
Case	Weight		
CF-FS-SC			







ENGINEERED FOR STORES WITH AMBIENT CONDITIONS NOT TO EXCEED 75° AND 55% RELATIVE HUMIDITY. DUE TO ENGINEERING IMPROVEMENTS SPECIFICATIONS MAY CHANGE WITHOUT NOTICE. ALL MEASUREMENTS ARE TAKEN PER ASHRAE-72-2005 SPECIFICATIONS. HILLPHOENIX REFRIGERATED DISPLAY CASES FOR SALE IN THE UNITED STATES MEET OR EXCEED DEPARTMENT OF ENERGY 2017 REQUIREMENTS. NUMBERS ARE BASED ON STANDARD CASE SIZES. CONSULT ENGINEERING.

CF-FS-SC

Rev. Date	Rev.#	Rev. Title
04-27-21	1	NEW STANDARDS



SYSTEM REQUIREMENTS						
			Minimum	Maximum		
		Total	Circuit	Overcurrent		
Volts	Phase	Amps	Ampacity	Protection		
120/208	1	13.87	17	31		

ELECT	ELECTRICAL DATA										
Fans	High Ef Fa	•	Anti-Con Fa			ain mps		vaporate an Heate			iliary ıns
Per	120	Volts	120 \	/olts	120	Volts				120	Volts
Case	Amps	Watts	Amps	Watts	Amps	Watts	Amps	Volts	Watts	Amps	Watts
3	0.30	36					208	4.80	1000		

LIGHTIN	LIGHTING DATA							
		Clearvoyant 4 LED Lighting (Per Light Row)						
Lights	Standard Po (Cornice or S			High l (Cor	Power nice)			
Per	Light	120	Volts	120	Volts			
Row	Length	Amps	Watts	Amps	Watts			
2	3'	0.08	9.4	0.20	23.8			

GUIDELINES AND CONTROL SETTINGS							
24hr Energy	Suction Temperature	Superheat		Discharge Air			
Usage	@ Case Outlet	Set Point @ Bulb	Discharge Air	Velocity			
(kWh/ft)	(°F)	(°F)	(°F)	(FPM)			
	20	8 - 10	30	200			

CONDENSING UNIT DATA								
			RLA	LRA		Condens	ser Fans	Lbs. of
Volts	Phase	HP	(Amps)	(Amps)	Refrig.	Amps	Watts	Refrig.
120	1	1	6.20	40.00	404a	0.85	178.0	4.6

DEFROST	DEFROST CONTROLS							
		Electric Defrost		Timed-Off Defrost		Hot Gas Defrost		
	Run-Off		Termination		Termination		Termination	
Defrosts	Time	Fail-Safe	Temp	Fail-Safe	Temp	Fail-Safe	Temp	
Per Day	(Min)	(Min)	(°F)	(Min)	(°F)	(Min)	(°F)	
6				20	47			

NOTES:

- "---" Indicates that the feature is not an option on this case model and/or the data is not yet available at this time.
- · Listed discharge air velocity represents the average velocity at the peak of defrost.
- · RLA Running Load Amps
- LRA Locked Rotor Amps.





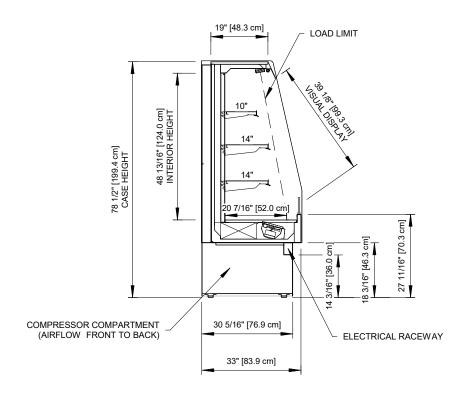


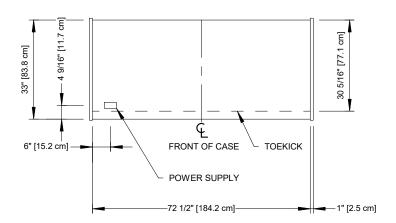
ENGINEERED FOR STORES WITH AMBIENT CONDITIONS NOT TO EXCEED 75° AND 55% RELATIVE HUMIDITY. DUE TO ENGINEERING IMPROVEMENTS SPECIFICATIONS MAY CHANGE WITHOUT NOTICE. ALL MEASUREMENTS ARE TAKEN PER ASHRAE-72-2005 SPECIFICATIONS. HILLPHOENIX REFRIGERATED DISPLAY CASES FOR SALE IN THE UNITED STATES MEET OR EXCEED DEPARTMENT OF ENERGY 2017 REQUIREMENTS. NUMBERS ARE BASED ON STANDARD CASE SIZES. CONSULT ENGINEERING.

CF-FS-SC

Rev. Date	Rev.#	Rev. Title
04-27-21	1	NEW STANDARDS













ENGINEERED FOR STORES WITH AMBIENT CONDITIONS NOT TO EXCEED 75° AND 55% RELATIVE HUMIDITY. DUE TO ENGINEERING IMPROVEMENTS SPECIFICATIONS MAY CHANGE WITHOUT NOTICE. ALL MEASUREMENTS ARE TAKEN PER ASHRAE-72-2005 SPECIFICATIONS. HILLPHOENIX REFRIGERATED DISPLAY CASES FOR SALE IN THE UNITED STATES MEET OR EXCEED DEPARTMENT OF ENERGY 2017 REQUIREMENTS. NUMBERS ARE BASED ON STANDARD CASE SIZES. CONSULT ENGINEERING.

CF-FS-SC

Rev. Date	Rev.#	Rev. Title
04-27-21	1	NEW STANDARDS

