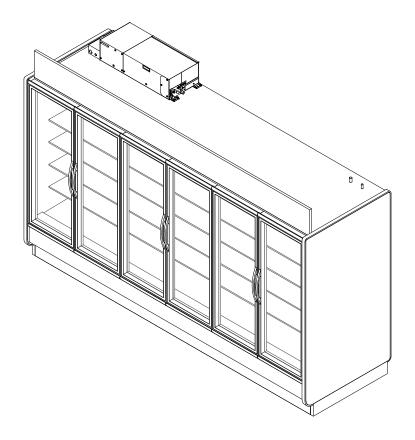
LCHILL



NOTES:

- 8-foot cases Bi-swing consists of 4 (24") doors
- 12-foot cases Bi-swing consist of 6 (24") doors.
- Rear loading cases are designed for the rear door to open into an operating cooler.
- · Lighting controls occupancy sensors are required.
- OPTION 1: OEM Provided: Lighting controls (on/off) are standard unless otherwise specified.
- OPTION 2: End User Provided: Lighting controls should be based on occupancy sensors. Store level A/S control should be set to 30% minimum off time at 75°F/55%RH.



SHIPPING WEIGHT		
Case	Weight	
ORBRQA		







COMPONENT

ALL MEASUREMENTS ARE TAKEN PER ASHRAE-72
SPECIFICATIONS. HILLPHOENIX REFRIGERATED
DISPLAY CASES FOR SALE IN THE UNITED STATES
MEET OR EXCEED DEPARTMENT OF ENERGY 2017
REQUIREMENTS.

ORBRQA

Rev. Date	Rev. #	Rev. Title
09-28-22	0	CUSTOMER SPECIFIC



A DOVER COMPANY





ELECTRICAL DATA				
		High Effic	iency Fans	
Case	Fans Per	120	Volt	
Length	Case	Amps	Watts	
8'	3	0.65	78.0	
12'	4	0.87	104.0	

LIGHTING DATA					
		OP55 (French Swing Only)		OP7 Frer	nch Swing
Case	Door	120 Volts		120	Volts
Length	Size	Amps	Watts	Amps	Watts
8'	24"	0.52	61.9	0.44	52.3
12'	24"	0.77	92.8	0.64	76.6

ANTI CONDENSATE DATA					
		101 Frames		Vista	Frames
		Un Heated Doors		Un Heat	ted Doors
		ELMD, ELMH, 190		Vista C, I60	
		120 Volts		120	Volts
Case Length	Door Size	Amps	Watts	Amps	Watts
8'	24"	0.39	47	0.39	47
12'	24"	0.63	76	0.63	76

DEFROST CONTROLS				
	Timed-Off Defrost			
Defrosts Per Fail-Safe Termination				
Day	(Min)	Temp (F)		
2	30	40		

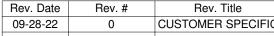






ORBRQA

Rev. Date	Rev. #	Rev. Title
09-28-22	0	CUSTOMER SPECIFIC









SOLOCHILL DATA			@95° Condensir	ng Temperature
Volts	Phase	Frequency	Wire	
208	1	60	3 Wire + Ground	
Application	Case Length	Evaporator Temp (°F)	Discharge Air (°F)	Discharge Air Velocity (FPM)
Beverage	8'	34	40	145
Beverage	12'	34	40	145
Dairy/Deli	8'	31	37	145
Dairy/Deli	12'	31	37	145
Meat	8'	28	34	145
Meat	12'	28	34	145

		R448A					
Application	Case Length	Condensing Unit Model	MCA	МОР	Required Capacity	THR (BTUH)	Flow Rate
Beverage	8'	DA091	9.1	15	2244	3224	0.9
Beverage	12'	DA091	9.6	15	3366	4802	1.3
Dairy/Deli	8'	DA091	9.1	15	2408	3262	0.9
Dairy/Deli	12'	DA091	9.6	15	3612	4861	1.3
Meat	8'	DA091	9.1	15	2580	3301	0.9
Meat	12'	DA091	9.6	15	3870	4922	1.3







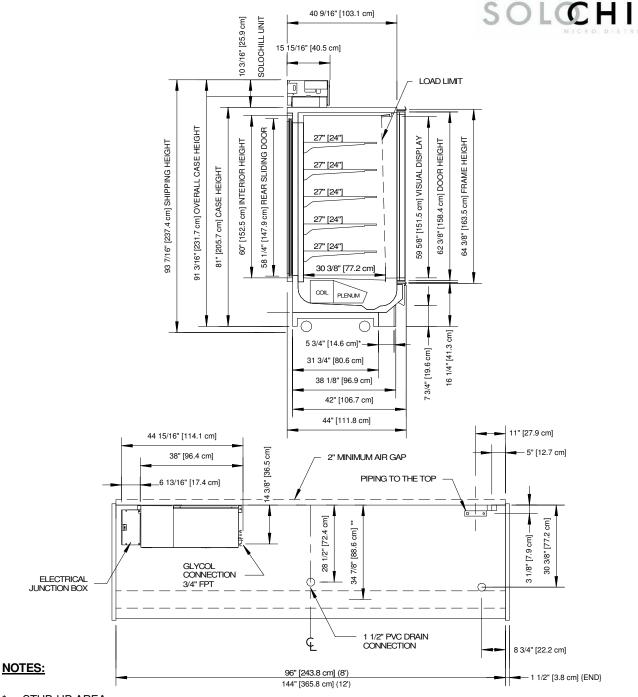
ORBRQA

ALL MEASUREMENTS ARE TAKEN PER ASHRAE-72 SPECIFICATIONS. HILLPHOENIX REFRIGERATED DISPLAY CASES FOR SALE IN THE UNITED STATES MEET OR EXCEED DEPARTMENT OF ENERGY 2017 REQUIREMENTS.

Rev. Date	Rev. #	Rev. Title
09-28-22	0	CUSTOMER SPECIFIC



A DOVER COMPANY



- * : STUB-UP AREA.
- ** : RECOMMENDED STUB-UP CENTERLINE FOR ELECTRICAL AND HUB DRAINS.
- Ends add approximately 1" to case height, 1/2" to the back & 1" to the front.
- Peg shelving systems are not to be used with rear-loading cases.



ALL MEASUREMENTS ARE TAKEN PER ASHRAE-72 SPECIFICATIONS. HILLPHOENIX REFRIGERATED DISPLAY CASES FOR SALE IN THE UNITED STATES MEET OR EXCEED DEPARTMENT OF ENERGY 2017 REQUIREMENTS.

ORBRQA

Rev. Date	Rev. #	Rev. Title
09-28-22	0	CUSTOMER SPECIFIC

