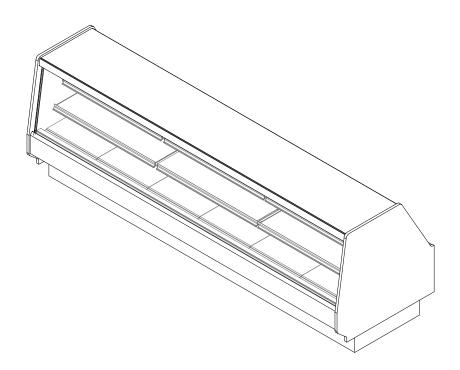
### **GENERAL NOTES:**

- "---" Indicates that the feature is not an option on this case model and/or the data is not yet available at this time.
- Shelving shown (optional)



SHIPPING WEIGHT				
Case	Weight			
SSM-R				







# SSM-R

Rev. Date	Rev.#	Rev. Title
03-12-24	3	ENDVIEW UPDATE
03-10-22	2	DATA UPDATE



ALL MEASUREMENTS ARE TAKEN PER ASHRAE-72 SPECIFICATIONS. HILLPHOENIX REFRIGERATED DISPLAY CASES FOR SALE IN THE UNITED STATES MEET OR EXCEED DEPARTMENT OF ENERGY 2017 REQUIREMENTS.

ELECTRICAL DATA											
	Fans	High Ef Fa	•		ndensate ins		ain aters			l Defrost aters	
Case	Per	120	Volts	120	Volts	120	Volts	208	Volts	240	Volts
Length	Case	Amps	Watts	Amps	Watts	Amps	Watts	Amps	Watts	Amps	Watts
4'	2	0.60	72.0					1.92	400.0	2.22	532.0
6'	2	0.60	72.0					2.88	600.0	3.33	798.0
8'	3	0.90	108.0					3.85	800.0	4.44	1065.0
10'	4	1.20	144.0					4.81	1000.0	5.56	1332.0
12'	4	1.20	144.0					5.77	1200.0	6.67	1600.0

LIGHTING DATA						
			Clearvoyant 4 LED Lighting (Per Light Row)			
	Lights			rd Power or Shelf)		Power nice)
Case	Per	Light	120	Volts	120	Volts
Length	Row	Length	Amps	Watts	Amps	Watts
4'	1	4'	0.05	5.9	0.12	14.9
6'	2	3'	0.08	9.4	0.20	23.8
8'	2	4'	0.10	11.8	0.24	29.8
10'	2	5'	0.12	15.0	0.30	37.0
12'	3	4'	0.15	17.7	0.36	44.7

GUIDELINES AND CONTROL SETTINGS (DX) {DIRECT EXPANSION HFC/CO2}						
	BTUH	/ft	Superheat			Discharge Air
			Set Point @ Bulb	Evaporator	Discharge Air	Velocity
	Conventional	Parallel	(°F)	(°F)	(°F)	(FPM)
26" Glass	230	210	6 - 8	26	30	235
30" Glass	256	230	6 - 8	26	30	235

DEFROST CONTROLS {DIRECT EXPANSION HFC/CO2}							
		Electri	c Defrost	Timed-	Off Defrost	Hot Ga	as Defrost
	Run-Off		Termination		Termination		Termination
Defrosts	Time	Fail-Safe	Temp	Fail-Safe	Temp	Fail-Safe	Temp
Per Day	(Min)	(Min)	(°F)	(Min)	(°F)	(Min)	(°F)
4	6 - 8			60	42	20	60

#### NOTES:

- "---" Indicates that the feature is not an option on this case model and/or the data is not yet available at this time.
- Listed BTUH indicates unlighted shelves. Add the following for lighted shelves:
- 4' Shelf LED: 36 BTUH 4' Canopy LED: 72 BTUH 3' Shelf LED: 27 BTUH 3' Hi-Output LED: 54 BTUH
- Lists of all a decrees a factorial and the manner a suite
- Listed discharge air velocity represents the average velocity at the peak of defrost.
- Discharge air temperature values represent readings taken within the upper air channel immediately behind/upstream of the honeycomb.



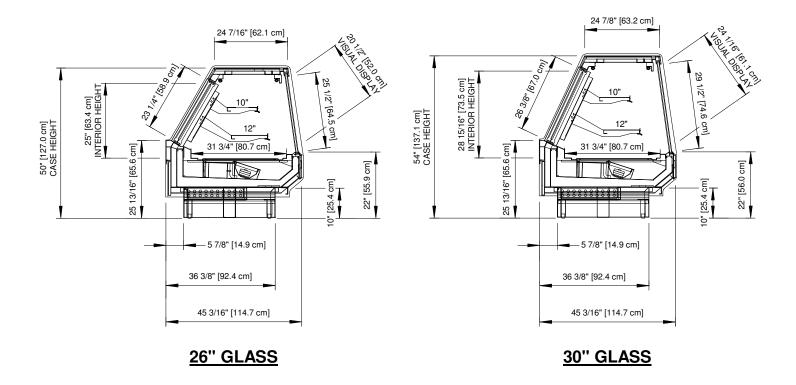


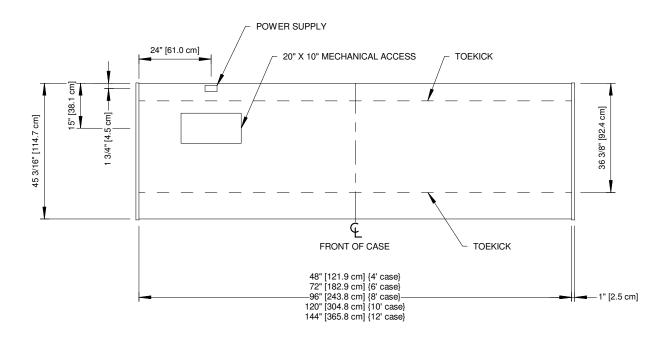


### SSM-R

Rev. Date	Rev.#	Rev. Title
03-12-24	3	ENDVIEW UPDATE
03-10-22	2	DATA UPDATE







#### **NOTES:**

Shown with optional shelving.







## SSM-R

Rev. Date	Rev.#	Rev. Title
03-12-24	3	ENDVIEW UPDATE
03-10-22	2	DATA UPDATE



ALL MEASUREMENTS ARE TAKEN PER ASHRAE-72 SPECIFICATIONS. HILLPHOENIX REFRIGERATED DISPLAY CASES FOR SALE IN THE UNITED STATES MEET OR EXCEED DEPARTMENT OF ENERGY 2017 REQUIREMENTS.